

# Centre for Reviews and Dissemination

THE UNIVERSITY of York

# Is stapled haemorrhoidopexy safer and more effective compared to conventional haemorrhoidectomy? A systematic review

Burch J<sup>1</sup>, Jayne D<sup>2</sup>, Baba-Akbari A<sup>1</sup>, Fox D<sup>1</sup>, Golder S<sup>1</sup>, Woolacott N<sup>1</sup>

<sup>1</sup>Centre for Reviews and Dissemination, University of York, UK, <sup>2</sup>St. James's University Hospital, Leeds, UK

# **Background**

- · Haemorrhoids occur in people of any age and gender.
- A range of methods for conventional excisional haemorrhoidectomy (CH) are available; Milligan-Morgan is most frequently used in the UK; approximately 8,000 CHs were performed in England in 2004/5.<sup>1</sup>
- Stapled haemorrhoidopexy (SH), introduced in 1998,<sup>2</sup> provides a simultaneous circumferential haemorrhoidal excision and mucosal anastomosis, removing excess haemorrhoidal tissue and returning the residual haemorrhoidal mass to its original position;<sup>3</sup> it is thought that approximately 1500 SHs were conducted in the UK between 1998 and 2002.<sup>4</sup>
- The creation of the stapled anastomosis above the dentate line avoids the painful anodermal wounds associated with excisional techniques.<sup>5</sup>
- Alleged reduction in post-operative pain, hospital stay and time to normal function is
  offset against an increased operative cost and a perceived increase in prolapse and
  post-operative complications.<sup>5, 6</sup>

# **Objectives**

To investigate the safety and effectiveness of circular SH for the treatment of haemorrhoids.

### **Methods**

Twenty one electronic databases were searched up to July 2006. Bibliographies of included studies and relevant reviews, websites of five relevant organisations, and the contents of five key journals that were not core journals on MEDLINE (July 2005 to July 2006) were also searched.

Randomised controlled trials (RCTs) with 20 or more participants of any age with prolapsing haemorrhoids, that compared a circular SH specifically designed to perform SH with any CH technique where excision is conducted using scalpel, scissors or diathermy, were eligible for inclusion. Trials of patients undergoing emergency procedures for thrombosed haemorrhoids were excluded.

Outcomes were classified as post-operative (within 6 weeks), short-term (>6 weeks to <12 months), or long-term (12 months and beyond); results for post-operative and long-term outcomes are presented.

#### Results

Twenty seven RCTs were included (n=1137 SH; 1142 CH). All had some methodological flaws.

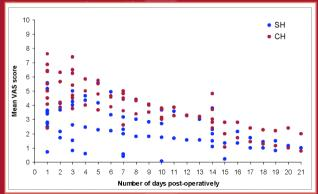
#### Post-operative period (up to 6 weeks)

95% of trials reported less pain following SH; most trials did not provide a measure of variance, and those that did were too heterogeneous to obtain a pooled estimate (Fig. 1). By day 21, pain was minimal, with little difference between SH and CH (Fig. 2).

Figure 1: VAS pain score during the first 7 days post-operatively

Naka 2003 25 4.00(0.01) 25 7.40(0.01)	Shalaby 2001   100   2.50(1,30)   100   7.60(0,70)   8.39   5.10 [6.30, 4.81]	Kraka 2003 Thaha 2003 Lau 2004 Senagore 2004	25 48 13 77	4.00(0.01) 1.90(1.58) 3.50(2.50) 5.00(0.01)	25 42 11 79	7.40(0.01) 3.10(1.97) 2.60(1.50) 6.25(0.01)	• •	6.44 6.13 5.19 6.44	-3.40 [-3.41, -3.39] -1.20 [-1.94, -0.46] 0.90 [-0.72, 2.52] -1.25 [-1.25, -1.25]
Ascanelli 2005 50 2.00(0.01) 50 7.00(0.01) 6.44 5.00 [-5.00, -5.00]	Corres-Rovelo 2002 42 2.80(1.40) 42 5.50(1.40) - 8.24 -2.70[-3.30, -2.10] Helizer 2002 20 0.80(0.01) 20 5.40(0.01) - 5.40(						- 1		
Senagore 2004 77 5.00(0.01) 79 6.26(0.01) 8 5.44 -1.25 [-1.25, -1.25] Ascenell 2005 80 2.00(0.01) 50 7.00(0.01) 8 6.44 -5.00 [-5.00, -5.00]	Corres-Rovelo 2002 42 2.80(1.40) 42 5.50(1.40) - 8.24 -2.70 [-3.90, -2.10] Helzer 2002 20 0.88(0.01) 20 5.40(0.01) 8 6.44 -4.60 [-4.81, 4.50] Puvidia 2002 40 0.79(0.20) 40 2.40(0.50) 8 6.42 1.70 [-1.87, -1.53] Ren 2002 45 2.20(0.40) 45 6.40(2.10) 6 6.22 -4.20 [-4.82, -3.58] Schmidt 2002 72 1.88(0.01) 80 3.74(0.01) 6.44 1.91 [-1.91, -1.91] Krukaz 2003 25 4.00(0.01) 25 7.40(0.01) 6.44 -3.40 [-3.41, -3.91] Thain 2003 48 1.90(1.89) 42 3.10(1.97) 6.13 1.20 [-1.94, -0.46]	Senagore 2004 Ascanelli 2005 Bikhchandani 2005 Kraemer 2005	77 50 42 25	5.00(0.01) 2.00(0.01) 1.52(1.43) 4.20(0.01)	79 50 42 25	6.25(0.01) 7.00(0.01) 4.50(2.11) 3.70(0.01)		6.44 6.44 6.11 6.44	-1,25 [-1,25, -1,25] -5.00 [-5.00, -5.00] -2.98 [-3.75, -2.21] 0.50 [0.49, 0.51]

Figure 2: VAS pain score during the first 21 days post-operatively

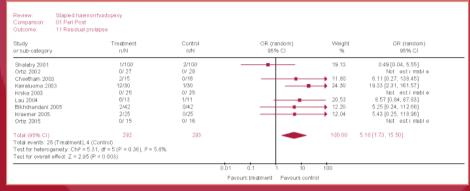


This report was commissioned by the NHS R&D HTA Programme as project number HTA 05/21.

The views expressed in this report are those of the authors and not necessarily those of the NHS R&D HTA Programme. Any errors are the responsibility of the authors.

- Residual prolapse was more common after SH (OR 3.38; 95% CI: 1.00, 11.47; p=0.05; 9 RCTs; Figure 3).
- SH had shorter operating times (89% of RCTs), hospital stay (84% of RCTs), and time to normal activity (95% of RCTs), and significantly fewer patients had unhealed wounds 6 weeks after SH (OR 0.08; 95% CI: 0.03, 0.19; p<0.001).
- There was no difference in the incidence of complications.

Figure 3: Residual prolapse within the first 6 weeks post-operatively



#### Longer-term (1 year and beyond)

- There was a significantly higher rate of prolapse (OR 4.34; 95% CI: 1.67, 11.28; p=0.003; 12 RCTs; Figure 4), and number of reinterventions required for prolapse (OR 6.78; 95% CI: 2.00, 23.00; p=0.002; 6 RCTs; Figure 5), after SH.
- There was no difference in the number of patients experiencing pain, bleeding, or complications.

Figure 4: Prolapse at 12 months and beyond

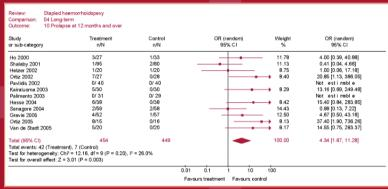
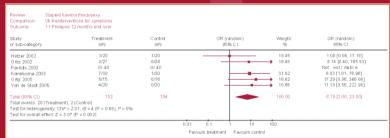


Figure 5: Reintervention for prolapse 12 months and beyond



# **Conclusions**

- SH was associated with less pain in the immediate post-operative period, but a higher rate of prolapse, and reintervention for prolapse, in the longer term.
- There was no clear difference in the rate or type of complications associated with the two techniques.

#### References

- NHS Information Centre. HESonline (Hospital Episode Statistics). NHS; 2004/05. [cited 31/07/06]. Available from: http://www.hesonline.nhs.uk.
- Longo A. Treatment of hemorrhoids disease by reduction of mucosa and haemorrhoidal prolapse with a circular suturing device: a new procedure. In: 6th World Congress of Endoscopic Surgery (IFSES); 1998 June 3-6: Rome, 1998
- 3. Eu KW, Lai JH. Stapled haemorrhoidectomy or Longo's procedure? Two totally different concepts. *Singapore Med. J.* 2005;48:566.67
- Monson JRT, Mortenson NJ, Hartley J. Procedures from prolapsing haemorrhoids (PPH) or stapled anopexy. Consensus document for Association of Coloproctology of Great Britain and Ireland: ACPGBI, 2002.
- 5. Lacerda-Filho A, Da Silva RG. Stapled hemorrhoidectomy: Present status. *Arq. Gastroenterol.* 2005;42:191-
- Cheetham MJ, Cohen CR, Kamm MA, Phillips RK. A randomized, controlled trial of diathermy hemorrhoidectomy vs. stapled hemorrhoidectomy in an intended day-care setting with longer-term follow-up. In: Dis Colon Rectum; 2003. p. 491-7.



Promoting the use of research based knowledge